

DATA SHEET: **SPNovaLED**[™] AllnGaP : SPNovaLED-1 Watt (400mA)

SPNovaLED[™]

Featuring a staggering brilliance and significant flux output, the SPNovaLED[™] showcases the latest technological advent in this range. With its extremely high level of brightness and the ultra low high profile, which is only 1.5 mm are highly suitable for both conventional lighting and specialized application such as automotive signal lights, traffic lights, channel lights, tube lights and garden lights among others.



Features:

- > Super high brightness surface mount LED.
- > High flux output.
- > 120° viewing angle.
- > Compact package outline (LxWxH) of 6.0 x 6.0 x 1.5mm.
- > Ultra low height profile 1.5 mm.
- > Designed for high current drive; typically 400 mA.
- > Low thermal resistance; Rth (js) = 20 K/W.
- > Qualified according to JEDEC moisture sensitivity Level 2.
- > Compatible to both IR reflow soldering and TTW soldering.
- > Environmental friendly; RoHS compliance.

Applications:

> Automotive: exterior applications, eg: Center High Mounted Stop Light (CHMSL), Rear Combination Lights (RCLs), Signal lightting, Fog-lamp, etc.

- > Communication: indicator and backlight in mobilephone.
- > Industry: white goods (eg: Oven, microwave, etc.).
- > Lighting: garden light, architecture lighting, general lighting. etc



C 2005 SPNovaLED is a trademark of DOMINANT Semiconductors. All rights reserved. Product specifications are subject to change without notice.

Part Ordering Number	Chip Technology / Color	Viewing Angle°	Luminous Intensity @ IF = 400mA (mcd)
NPR-MSS-AAB-1	AllnGaP	120	7150.0 - 11250.0
• NPR-MSS-AA	Red, 625		7150.0 - 9000.0
• NPR-MSS-AB			9000.0 - 11250.0
NPY-MSS-ABC-1	AllnGaP	120	9000.0 - 14000.0
• NPY-MSS-AB	Yellow, 587		9000.0 - 11250.0
• NPY-MSS-AC			11250.0 - 14000.0

NOTE

1. Luminous intensity is measured with an accuracy of \pm 11%.

2. All optical and electrical data are measured at 25°C. Adequate cooling is important to ensure accurate measurement.

3. Wavelength binning is carried for all units as per the wavelength-binning table. Only one wavelength group is allowed for each reel.

Wavelength Grouping

Color	Group	Wavelength distribution (nm)
NPR; Red	Full	620 - 630
NPY; Yellow	Full	585 - 597
	А	585 - 588
	В	588 - 591
	С	591 - 594
	D	594 - 597

Dominant wavelength is measured with an accuracy of ±1 nm.

Electrical Characteristics at Ta=25°C

	Vf @ If = 400mA		Vr @ lr = 100uA		
Part Number	Тур. (V)	Тур. (V)	Max. (V)	Min. (V)	
NPR	2.2	2.5	2.8	12	

Forward voltages are measure using a current pulse of 1 ms and with an accuracy of ± 0.1V.

Correlation Between Luminous Intensity And Luminous Flux

Part Number	Luminous Intensity (mcd)		Total Flux (Im)	
Fart Nulliger	Min	Max	Min	Max
NPR-MSS				
AA	7150	9000	20.7	26.1
AB	9,000	11,250	26.1	32.6
NPY-MSS				
AB	9,000	11,250	27.0	33.8
AC	11,250	14,000	33.8	42.0

Vf Binning (Optional)

Vf Bin @ 400 mA	Forward Voltage (V)
02	2.2 2.5
03	2.5 2.8

Forward voltage, Vf is measured with an accuracy of ± 0.1 V. Please consult sales and marketing for special part number to incorporate Vf binning.

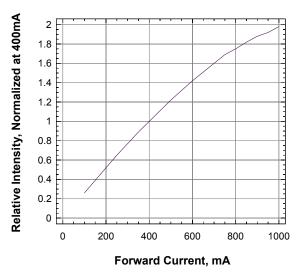
Material

	Material
Lead-frame	Cu Alloy With Ag Plating
Package	High Temperature Resistant Plastic, PPA
Encapsulate	Silicone Resin
Soldering Leads	Sn-Sn Plating

Absolute Maximum Ratings

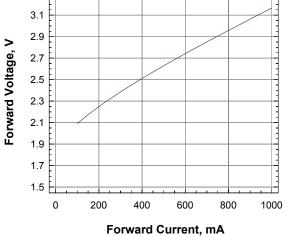
	Maximum Value	Unit
DC forward current	400	mA
Peak pulse current (tp \leq 10µs, Duty cycle = 0.1)	500	mA
Reverse Voltage	12	V
ESD Thereshold (HBM)	2000	V
LED juction temperature	125	°C
Operating temperature	-40 +100	°C
Storage temperature	-40 +100	°C
Power dissipation	1200	mW

Relative Intensity Vs Forward Current

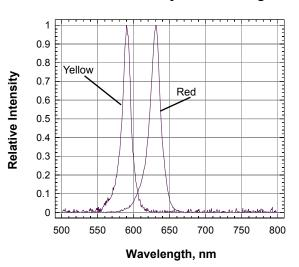


3.3

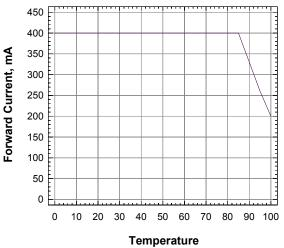
Forward Voltage Vs Forward Current

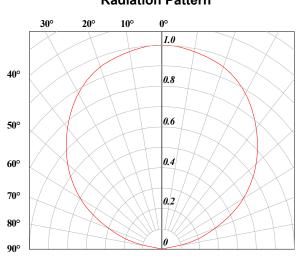


Relative Intensity Vs Wavelength

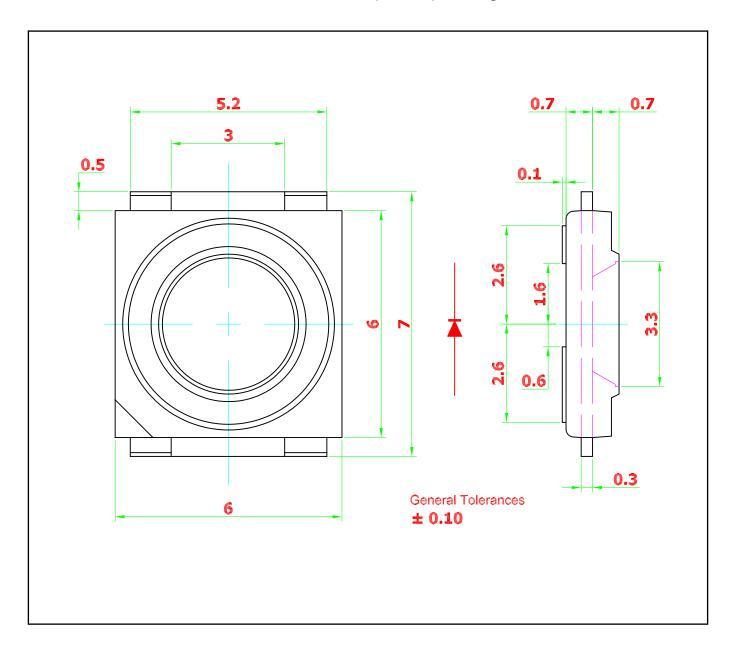


Forward Current Vs Temperature





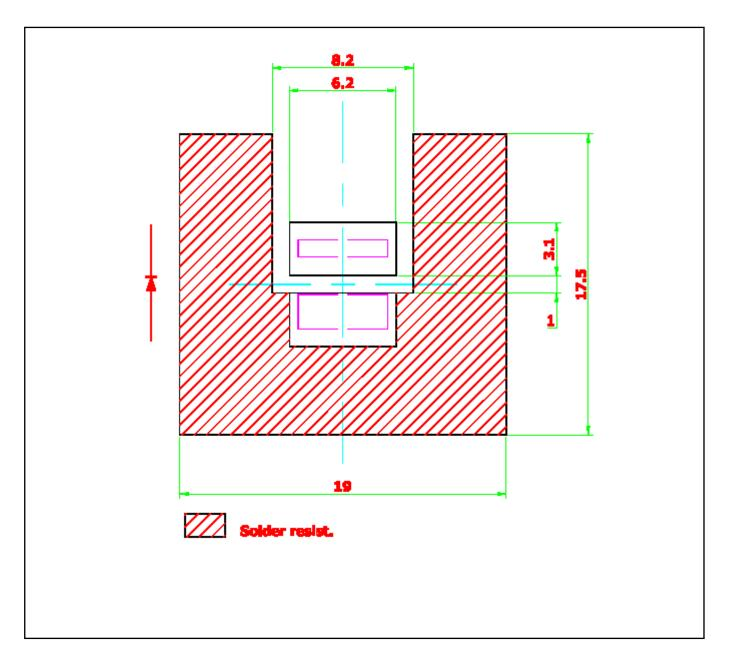
Radiation Pattern



SPNovaLED[™] • AllnGaP : SPNovaLED-1 Watt (400mA) Package Outlines

Solder Pad Design

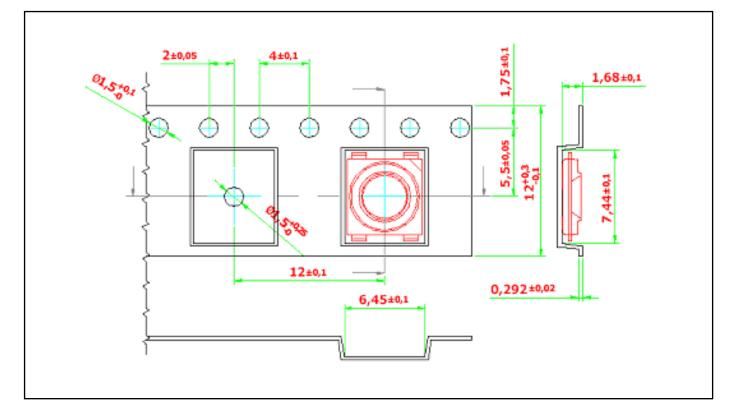
Note: Unit to unit pitching must not be less than 25 mm. Metal core circuit board (MCPCB) is highly recommended for high density applications. Please consult sales and marketing for additional information.





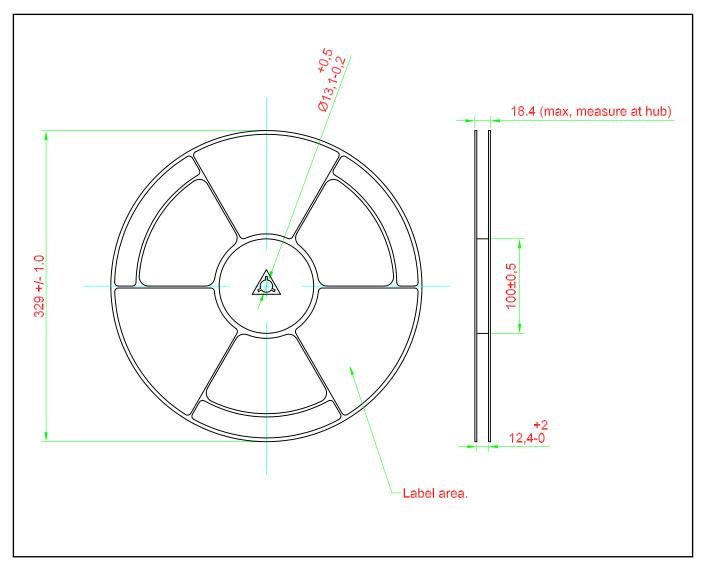
Taping and orientation

- Reels come in quantity of 2000 units.
- Reel diameter is 330 mm.

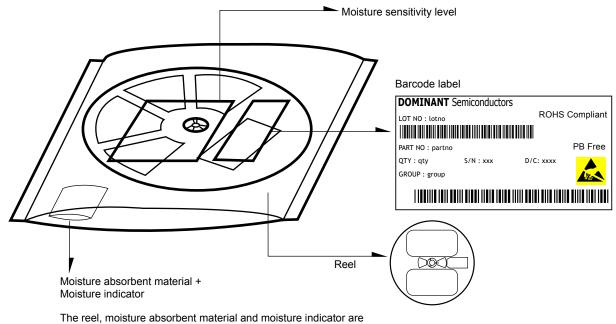


DOMINANT ™ Semiconductors Innovating Illumination

Packaging Specification




Packaging Specification



sealed inside the moisture proof foil bag

	Average 1pc SPNovaLED	1 completed bag (2000pcs)
Weight (gram)	0.188	800 ± 10

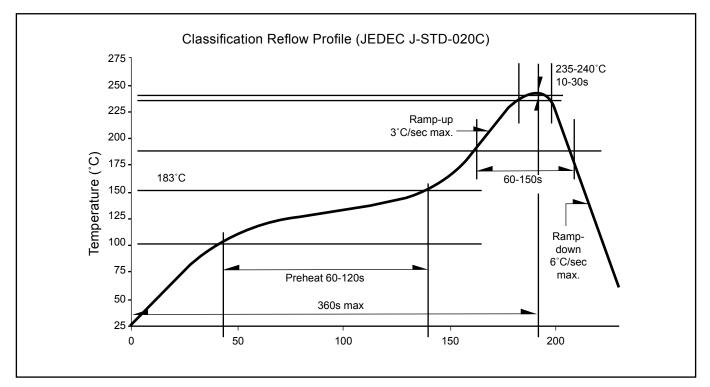


For SPNovaLED[™]

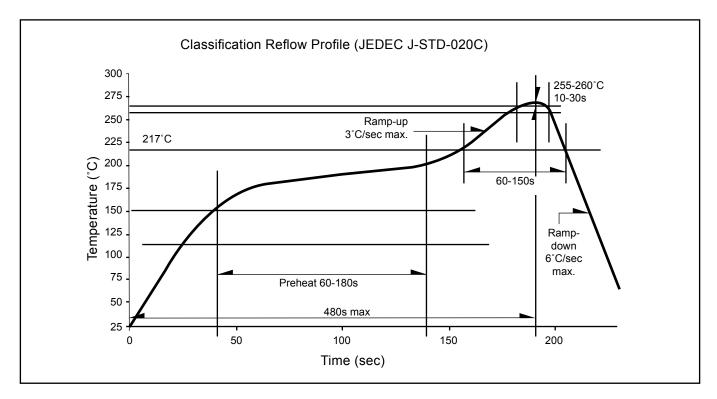
Cardboard Box Size	Dimensions (mm)	Empty Box Weight (kg)	Reel / Box	Quantity / Box (pcs)
Large	416 x 516 x 476	1.74	20 reels MAX	40,000 MAX



Recommended Sn-Pb IR-Reflow Soldering Profile



Recommended Pb-free Soldering Profile



Revision History

	Date of Modification
New Format	20 Jun 2006
	New Format

NOTE

All the information contained in this document is considered to be reliable at the time of publishing. However, DOMINANT Semiconductors does not assume any liability arising out of the application or use of any product described herein.

DOMINANT Semiconductors reserves the right to make changes at any time without prior notice to any products in order to improve reliability, function or design.

DOMINANT Semiconductors products are not authorized for use as critical components in life support devices or systems without the express written approval from the Managing Director of DOMINANT Semiconductors.

About Us

DOMINANT Semiconductors is a dynamic Malaysian Corporation that is among the world's leading SMT LED Manufacturers. An excellence – driven organization, it offers a comprehensive product range for diverse industries and applications. Featuring an internationally certified quality assurance acclaim, DOMINANT's extra bright LEDs are perfectly suited for various lighting applications in the automotive, consumer and communications as well as industrial sectors. With extensive industry experience and relentless pursuit of innovation, DOMINANT's state-of-art manufacturing, research and testing capabilities have become a trusted and reliable brand across the globe. More information about DOMINANT Semiconductors can be found on the Internet at http://www.dominant-semi.com.

Please contact us for more information:

Head Quarter

DOMINANT Semiconductors Sdn. Bhd. Lot 6, Batu Berendam, FTZ Phase III, 75350 Melaka, Malaysia Tel: (606) 283 3566 Fax: (606) 283 0566 E-mail: sales@dominant-semi.com

DOMINANT China Sales Office

DOMINANT Semiconductors (Shenzhen) Co. Ltd. 24B.C Newbaohui Building, No. 1007 West Nanhai Blvd., Nanshan, Shenzhen, China P.C. 518054 Tel: +86 (755) 86031785 / +86 (755) 86031786 Fax: +86 (755) 86031789 E-mail: sales_china@dominant-semi.com

DOMINANT Korea Sales Office

DOMINANT Semiconductors Korea Inc. 902 Sunil Technopia, 440 Sangdaewon-dong, Jungwon-gu, Sungnam-si, Kyunggi-do, Korea 462726 Tel: 82-31-777-3978 Fax: 82-31-777-3976 E-mail: sales_korea@dominant-semi.com



DOMINANT

Semiconductors

Innovating Illumination